MONSTER PARTY Party Planning Kit



Throw a MONSTER PARTY!

It's time to high-five, boogie down, and party with some monsters! Here's how to create your very own **MONSTROUSLY** cool party.

Enclosed you'll find an event schedule and reproducible sheets, including:

- Introduction
- Invitation Page
- Name Tags
- Dot-to-Dot Cupcake
- Color in Your Monster
- Word Search
- Monster Maze
- Spot the Difference
- Pin the Tail on the Monster—with monster tails!
- Answer key

Thank you for hosting our friendly monsters—and please feel free to add any activities of your own. Do you have musical talent? Make up your own monster song! Are you crafty? Whip up some monster masks—or have the children help create them. Whatever you do, we'd love to hear how your event goes.





Planning your MONSTER PARTY

One Month Rhead

- Pick a date and time for your event
- Make sure you have enough copies of *Monster Party*, and order more if necessary. Contact your sales rep or Customer Service at 1-800-367-9692

Three to Four Weeks Rhead

- Promote the event in your store calendar, newsletter, or local newspaper, if relevant
- Reproduce and send out your invitations
- Notify your customers, local schools, libraries, and after-school groups, if relevant
- Make sure your readers have their copies of Monster Party

One Week Rhead


- Photocopy the activity sheets
- Gather all the materials that you might need, such as crayons or props

Event Day


- Have your handouts and materials on hand
- Distribute handouts
- Read Monster Party aloud to your group and discuss



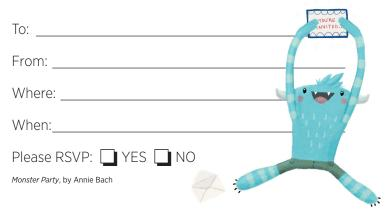
R Special Invitation to a MONSTER PARTY!




R Special Invitation to a MONSTER PARTY!




R Special Invitation to a MONSTER PARTY!



R Special Invitation to a MONSTER PRRTY!




R Special Invitation to a MONSTER PARTY!



R Special Invitation to a MONSTER PARTY!

То:	YOU'RE INVITED.
From:	
Where:	
When:	1.1.1.1
Please RSVP: 🔲 YES 🛄 NO	11
Monster Party, by Annie Bach	

R Special Invitation to a MONSTER PARTY!



R Special Invitation to a MONSTER PARTY!

То:	YOU'RE INVITED
From:	
Where:	
When:	1.1.1.1
Please RSVP: 🔲 YES 🛄 NO	11
Monster Party, by Annie Bach	



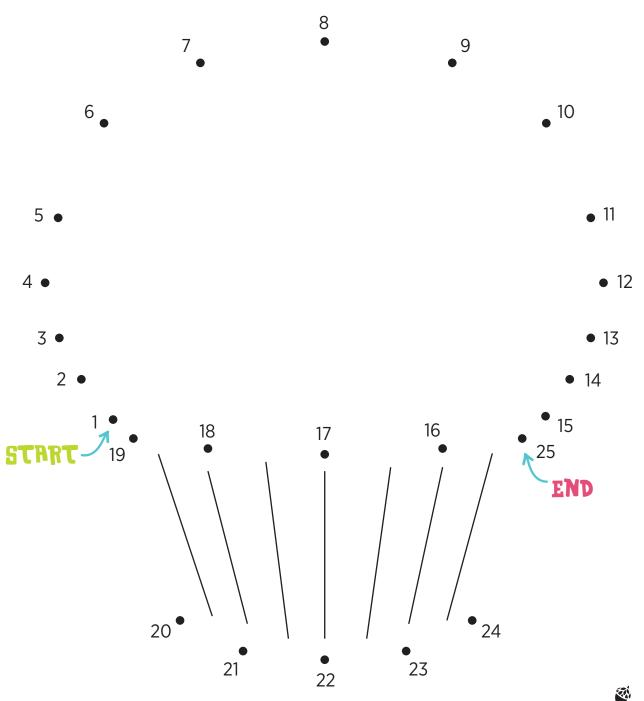







Connect the Dots

Connect the dots for a delcious surprise—and then color it in!



MONSTER PARTY Coloring Page



STERLING CHILDREN'S BOOKS




Word Search Puzzle

Search the grid horizontally, vertically, and diagonally to find hidden words. (Letters may be used more than once.)

BUGGY										
CANDIES	Т	U	Ν	D	Е	R	W	Е	Α	R
CUPCAKE	Ν	R	L	С	Α	Ν	D	Т	Е	S
DISCO		N			•	_	_	-		~
EXCITED	V	Χ	L	L	D	Е	F	Т	Μ	С
INVITED	I	L	W	J	Т	Т	R	V	Е	U
MONSTER	т	Q	J	Т	F	Е	S	Е	Р	Р
PARTY	1	G	J		Г	E	3	E	P	Г
UNDERWEAR	Е	Q	С	В	Т	Т	Ρ	С	G	С
YIPPEE	D	Х	Y	S	U	Ρ	G	С	0	Α
	Е	В	Ν	Q	I	G	Ν	R	V	К
	к	0	L	Y	G	R	G	Q	Z	Е
	М	R	Ρ	Α	R	т	Y	Y	Ρ	Т

Monster Maze


This monster is hungry. Help him reach the pizza.





Spot the Differences

There are seven differences between the two pictures. Find them all!










WORD SEARCH



SPOT THE DIFFERENCES



MONSTER MAZE

.)

時代にないないの

frige strangensterige føre



E STERLING CHILDREN'S BOOKS



RSVP "yes" to this wacky MONSTER PARTY and join the celebration!



